# SPEAKER-SPECIFIC PLACE OF ARTICULATION: IDIOSYNCRATIC TARGETS FOR JAPANESE CODA NASAL

### Noriko Yamane<sup>1</sup> and Bryan Gick<sup>2</sup>

<sup>1</sup>Dept. of Linguistics, University of British Columbia, 2613 West Mall, Vancouver, BC, Canada, V6T 1Z4 <sup>2</sup>Haskins Laboratories, 300 George Street, Suite 900, New Haven, Connecticut, USA, 06511

### 1. INTRODUCTION

The long-standing question of whether place targets are necessary for speech gestures has focused primarily on the purportedly "targetless" English schwa [1, 7, 11]. Recent work suggests that English schwa is not placeless or "targetless" after all [3, 4], but rather that schwa may simply be particularly susceptible to coarticulation [2].

A sound also famously purported to be "targetless" is the Japanese coda nasal (henceforth N). Like English schwa, N is susceptible to coarticulation with a following consonant (e.g., aNka, aNta, aNpa; [12, 8]), and has often been called "placeless" ([5, 10]). One x-ray study [6] describes N as having a general dorsal place ('velar or uvular'). However, previous articulatory studies of Japanese N have been inconclusive, being limited to a single subject and lacking quantitative measurement.

A lingual ultrasound study was conducted to test whether N shows evidence of a stable place of articulation.

### 2. METHOD

#### 2.1 Participants

Seven native speakers of standard Japanese (5 females and 2 males, ranging from early 20s to early 40s) participated in the experiment. The purpose of this experiment was not told. One participant's data was omitted, as her speech was affected by previous temporomandibular joint surgery.

#### 2.2 Materials

All stimuli - aNa, ahha, akka - were pseudo words, phonologically and morphologically controlled. They are presented in katakana orthography as in  $\mathcal{T} \vee \mathcal{T}$ ,  $\mathcal{T} \vee \mathcal{N}$ ,  $\mathcal{T}$  $\vee \mathcal{D}$ . The tokens consist of randomized word lists in which each token was repeated 14 times. 10-12 examples of each token were used for the current study.

### 2.3 Procedure

Recording was conducted in Interdisciplinary Speech Research Laboratory at University of British Columbia. Participants were trained to read all tokens with initialaccent (e.g., a'N.a) at a natural rate.

An Aloka SSD-5000 ultrasound machine was used with a UST-9118 and 180° electronic convex EV probe. Movie

clips were recorded into iMovie, and converted to DV files. Still images were extracted at midpoints of consonants and vowels, using Final Cut Express ver. 1.01. Midsagittal tongue contours were produced using EdgeTrak software [9].

#### 2.4 Design

The constriction degree (i.e., peak tongue height; y-axis) and location (i.e., peak tongue position; x-axis) were recorded, in order to compare intervocalic N with (a) flanking /a/ vowels, and (b) the *velar* consonant /k/ and the guttural consonant /h/.

### 3. **RESULTS**

#### 3.1 Constriction Degree: N vs. Local Vowel Context

For each participant, N showed a constriction degree greater than that of surrounding /a/ vowels, as in Fig. 1.

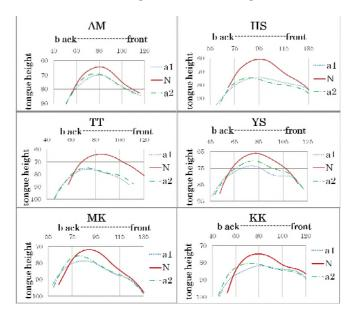
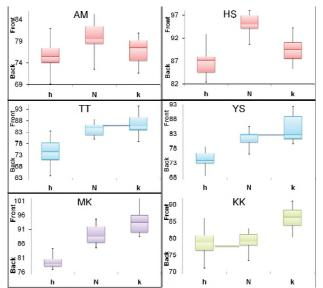
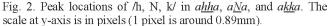


Fig. 1. Tongue Contours of *aNa*. The scale at x/y-axis is in pixels (1 pixel of x is around 0.89mm, 1 pixel of y is around 0.98mm).

#### 3.2 Constriction Location: N vs. /k, h/

The locations of these tightly constrained constrictions for N varied dramatically across speakers. As in Fig. 2, the peak location of N for subjects AM and HS is further forward than both /h/ and /k/. TT and YS's N peak location is identical to /k/. MK's peak location of N is between /k/ and /h/. KK's peak location of N is identical to /h/.





The location of /N/vs. /k/or /h/is confirmed using t-tests, as summarized in Table 1.

Table 1. T-test results (unpaired)

AM HS TT YS		
N vs $h$ **<.01 **<0.01 ***<.001 ***<.001	***<.001	0.73
$\frac{N_{\rm VS}N}{N_{\rm VS}k} \approx 01^{-0.01} \approx 0.01^{-0.01} \approx 0.01^{-0.001}$	**<.01	***<.001

#### 3.3 Variability of N

N's Standard Deviation (SD) of x values at peak constriction locations was compared with those of /h, k/. As Table 2 shows, SD of N was, on average, less than that of /h/ or /k/.

 Table 2.
 Standard Deviations of consonant location

		AM	HS	ΤT	YS	MK	KK	AVG
	h SD	3.12	5.62	5.29	3.14	2.52	4.19	3.98
Γ	NSD	3.84	2.3	3.02	2.84	3.42	3.09	3.09
	k SD	2.95	2.62	4.6	4.77	4.23	4.6	3.96

The result of f-tests also shows that the variance of N was comparable to that of /k/ for all speakers.

# 4. **DISCUSSION**

The above results suggest that N is not targetless, but has a constriction location target that is as stable (within speaker) as /k/, a sound with undisputed consonantal place. Further, places of articulation for N varied individually, ranging from palatal (significantly anterior to /k/) to velar (identical to /k/) to postvelar (significantly between /k/ and /h/) to uvular/upper pharyngeal (identical to /h/). This is illustrated in Table 3.

This high degree of idiosyncrasy in place of articulation accounts for the variability observed across previous singlesubject studies. These highly speaker-specific findings for N's constriction location speak in favor of the ontogenetic emergence of place features within individual phonetic/phonological systems.

Table 3. Categorization of peak location

Type of N	Pharyngeal <> Palatal			Participants
palatal	h	k	Ν	AM, HS
velar	h	k, N		TT, YS
postvelar	h	Ν	k	MK
Uvular/ pharyngeal	h, N		k	KK

### REFERENCES

- [1] Browman, C. P. and Goldstein, L. (1992). 'Targetless' schwa: an articulatory analysis. In G. J. Docherty, & D. R. Ladd, *Papers in laboratory phonology II: Gesture, segment, prosody* (pp. 26– 56). Cambridge: Cambridge University Press.
- [2] Flemming, E. The phonetics of schwa vowels. To appear in Donka Minkova (ed.) Weak Segments in English.
- [3] Gick, B. (2002). An X-ray investigation of pharyngeal constriction in American English schwa. *Phonetica* 59, 38-48.
- [4] Gick, B. and I. Wilson. (2006). Excressent schwa and vowel laxing: Cross-linguistic responses to conflicting articulatory targets. In L. Goldstein, D. H. Whalen & C. T. Best (eds.) Papers in Laboratory Phonology VIII: Varieties of Phonological Competence. Berlin, New York: Mouton de Gruyter. 635-660.
- [5] Itô, J. (1986). Syllable theory in prosodic phonology. Doctoral dissertation, University of Massachusetts, Amherst. [Published by Garland, New York, 1988.]
- [6] Kokuritsu Kokugo Kenkyūjo (Japan). (1990). Nihongo no boin, shiin, onsetsu: choon undo no jikken onseigakuteki kenkyu. Tokyo: Shūei Shuppan.
- [7] Kondo, Y. (1994). Targetless schwa: is that how we get the impression of stress timing in English? *Proceedings of the Edinburgh Linguistics Department Conference '94*, 63-76.
- [8] Nakajima, Y. (2003). Kounai-koudou: hassei-kikan no doutaibunseki ni okeru chou-ompa imeejingu no yuuyou-sei [phonetics and speech technology] *Journal of the Phonetic Society of Japan* 7(3), 55-66, 2003-12.
- [9] Stone, M. (2005). A guide to analyzing tongue motion from ultrasound images. *Clinical Linguistics and Phonetics*, Sept-Nov, 2005 Volume (19) 6-7, 455-502.
- [10] Trigo, R. L. (1988). The phonological behavior and derivation of nasal glides. Ph.D. Dissertation, MIT.
- [11] Van Bergem, D.R. (1994). A model of coarticulatory effects on the schwa. Speech Communication 14, 143-162.
- [12] Vance, T. J. (1987). An introduction to Japanese phonology. Albany, N.Y.: State University of New York Press.

# ACKNOWLEDGEMENTS

The authors thank colleagues at UBC and Haskins for helpful comments, and acknowledge funding from an NSERC Discovery Grant to the second author.